
Air Cleaner, Remove and Install



Remove

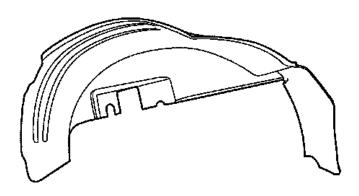
Underbody cover – see operation "Underbody Cover, Remove and Install" in Group A.



T 9649

Rear left-hand wheel from the vehicle

Rear left-hand wheel arch trim – see operation "Rear Wheel Arch Trim, Remove and Install" in Group A.



S 0789

Wiring harness connector from intake air temperature sensor.

Hoses from throttle valve housing - clamps

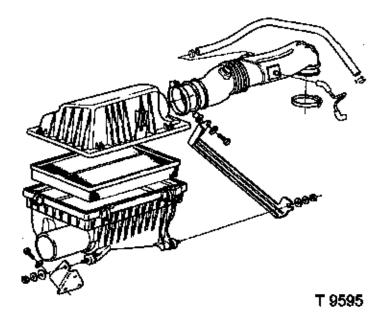
Breather hose from cylinder head cover – clamp

Cover with intake lines from air cleaner

housing - clips.

Air cleaner element

Air cleaner housing from vehicle - nuts





Air cleaner housing into vehicle - nuts

Air cleaner element

Cover with intake lines to air cleaner housing - clips

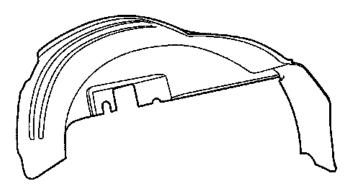
Breather hose to cylinder head cover - clamp

Hoses to throttle valve housing - clamps

Wiring harness connector to intake air temperature sensor


Rear left-hand wheel arch trim – see operation "Rear Wheel Arch Trim, Remove and Install" in Group A.

Rear left-hand wheel to the vehicle – bolts $\bf 90$ $\bf Nm$.



S 0789

Underbody cover – see operation "Underbody Cover, Remove and Install" in Group A.



T 9649